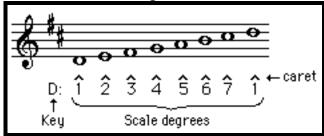
In this chapter you will:

- 1. Identify notes with scale degree numbers
- 2. Draw notes given their scale degree numbers
- 3. Identify notes by scale degree names
- 4. Identify triads by scale degree of the root
- 5. Identify triads in order by Roman numerals: major keys
- 6. Identify triads in order by Roman numerals: minor keys
- 7. Identify triads, on random roots, by Roman numerals
- 8. Review and write triads given the key and Roman numeral

11.1 Identify notes with scale degree numbers




- A scale degree is a number or name of a note in a scale.
- <u>Scale degree numbers</u> are written with <u>carets</u> (^) on top.
- •To identify notes as scale degrees in a certain key:
 - 1. Write the key under the key signature followed by a colon.
 - 2. Count the key note as 1.
 - 3. Then EITHER
 - a. Count lines and spaces up to the note to be identified. OR
 - b. count down the staff and backwards, "î, 7, 6..."
 - 4. Under the note, write the number with a caret on top.

1. IDENTIFY the keys and scale degrees.



11.2 Draw notes given their scale degree numbers

1. WRITE the key in the space, WITH A COLON, and DRAW the note on the staff.



2. WRITE the key signatures and notes on the staff.



3. IDENTIFY the key and the scale degree of the root of these triads.




11.3 Identify notes by scale degree names

1	tonic
2	supertonic
3	mediant
4	subdominant
ŝ	dominant
Ĝ	submediant
$\hat{7}$ in major and when raised in minorleading tone	


• Each scale degree has a <u>name</u> as well as a number. Refer to the above chart to identify scale degrees by name.

IDENTIFY the notes in the following phrase by their scale degree names.




11.4 Identify triads by scale degree of the root


1. IDENTIFY the key and the scale degree <u>name</u> of the root of each triad.



2. IDENTIFY the key, the scale degree <u>number</u> of the root, and the <u>type</u> of triad (major, minor, diminished or augmented). Abbreviate the triad type.



11.5 Identify triads in order by their Roman numerals: major keys



- A triad's <u>Roman numeral</u> shows both the scale degree of the root and the type of triad (major, minor, diminished or augmented).
- The <u>scale degree of the root</u> is shown by the Roman numeral itself. The numbers 1 7 in capital Roman numerals are:

 The <u>type of triad</u> is shown by <u>how</u> the Roman numeral is written and by symbols which sometimes follow:


Major triads are written capital (Example 1 at the top of the page).

Minor triads are written lower case (Example 2)

<u>Diminished</u> triads are written lower case with a circle (Example 3).


<u>Augmented</u> triads are written upper case with a plus sign (Example 4).

- 1. IDENTFY the triads with Roman numerals according to the chord type. The key signature applies to the whole line.
- 2. Then COMPARE how each numeral is written for the three keys.



11.6 Identify triads in order by their Roman numerals: minor keys

- This book uses the <u>harmonic</u> minor scale when triads are in minor keys.
- Recall that in harmonic minor $\hat{7}$ is raised a half step.
- 1. IDENTIFY the triads below with Roman numerals according to chord type, as in the previous page. NOTICE the minor keys and the raised $\hat{7}$.




11.7 Identify triads on random roots by Roman numerals

Major Keys: I ii iii IV V vi vii°

Harmonic Minor: i ii° III+ iv V VI vii°

The previous two worksheets demonstrate that:

- •The <u>order of triad types</u> on successive scale degrees is the same for all <u>major</u> keys, and
- Another order holds for all minor keys using the harmonic minor scale.
- •The chart at the top of the page shows the sequences with Roman numerals. In major the order is:
- 1.major, 2.minor, 3.minor, 4.major, 5.major, 6.minor, 7.diminished In harmonic minor the order is:
- 1.minor, 2.diminished, 3.augmented, 4.minor, 5.major 6.major, 7.diminished
- 1. MEMORIZE the order of triad types in major and harmonic minor.
- 2. IDENTIFY the keys and Roman numerals for the following triads.




11.8 Review and write triads given the key and Roman numeral

• Sometimes <u>accidentals</u> are written <u>beside Roman numerals</u> to remind you that a chord tone is raised in harmonic minor.

However, there is no way to show that the root of vii° is raised. An accidental by itself means raise the third.

1. WRITE the key signature and triad according to the Roman numeral. RAISE $\hat{7}$ in minor keys. Accidentals do not appear next to vii° as reminders.



2. IDENTIFY the key, Roman numeral, and scale degree <u>name</u> of the root. All keys are MINOR.



3. IDENTIFY the key and the Roman numerals for this music. Combine the notes above each brace to complete a triad. WHAT IS THIS ACCOMPANIMENT?

